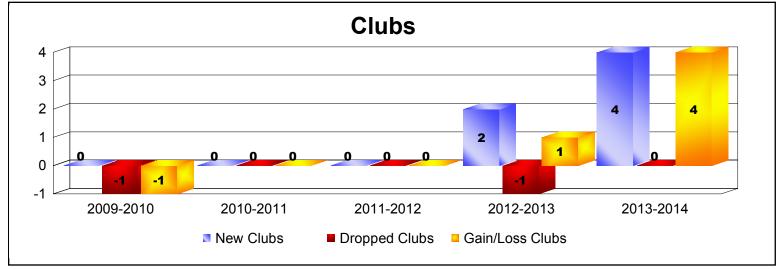
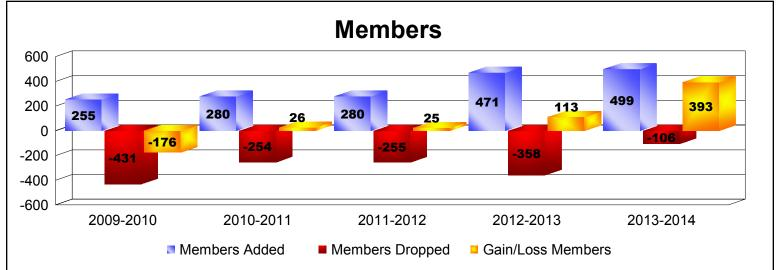
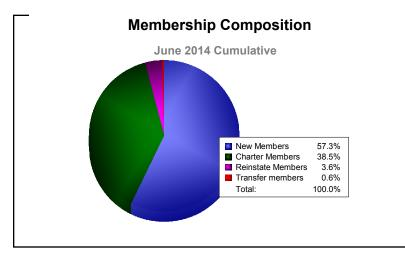
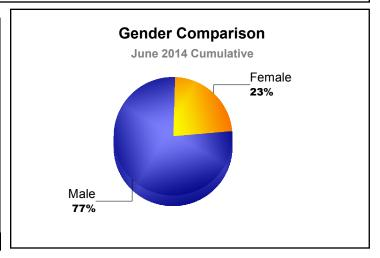
District 300B2 As of June 2014 Cumulative

Year	New Clubs	Dropped Clubs	Gain/ Loss Clubs	New Members	Charter Members	Reinstate Members	Transfer Members	Total Member Added	Total Members Dropped	Gain/ Loss Members
2009-2010	0	-1	-1	238	0	9	8	255	-431	-176
2010-2011	0	0	0	248	0	27	5	280	-254	26
2011-2012	0	0	0	260	0	14	6	280	-255	25
2012-2013	2	-1	1	356	84	29	2	471	-358	113
2013-2014	4	0	4	286	192	18	3	499	-106	393
Average	1	0	1	278	55	19	5	357	-281	76









MBR0065 Page 1 of 1 9/2/2014 12:30:08PM